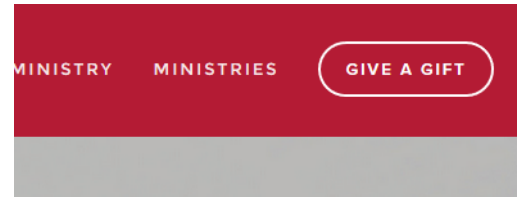


How to Give Online

A how-to guide on giving to University Lutheran Church electronically

University Lutheran Church now accepts donations online via PayPal. If you would like to donate to University Lutheran electronically please follow the steps below. For additional questions pertaining to online giving please email unilu@uniluphila.org.

1. To begin, go to the University Lutheran website and select **Give a Gift** from the navigation bar. Alternatively you can access the donation page directly at uniluphila.org/donate.



2. Once you have reached the donation page click on the **Donate with PayPal** button; this will redirect you to PayPal (paypal.com).



3. On the PayPal website you will be directed to enter a donation amount. Any amount is acceptable and can be as small or large as you want. Additionally, if you wish to make your donation a recurring event you can check the box under **Make This Recurring (Monthly)**. (NOTE: Recurring payments may require that you create a PayPal account. For additional information please visit paypal.com).

Please enter your donation amount.			
Purpose	Donation amount	Make This Recurring (Monthly)	Total
University Lutheran Church of the Incarnation	\$ 10.00	<input type="checkbox"/>	\$10.00
Total:			\$10.00 USD

4. a. For this step you have two choices. If you already have a PayPal account enter you email address and password you would normally use to login to PayPal. Once done, click the **Log In** button. If you do not have a PayPal account continue to step 4b.

ALREADY HAVE A PAYPAL ACCOUNT?	
Email:	<input type="text" value="address@example.com"/>
Password:	<input type="password" value="....."/>
<input type="button" value="Log In"/>	





b. If you do not have a PayPal account you can easily donate as a guest. Simply enter your billing information in the form provided. Once done, click **Review Donation and Continue** at the bottom of the page.

Country: United States

First Name:

Last Name:

Credit Card Number:

Payment type:    

Review Donation and Continue

5. On the next page you will see a review of your donation. If you would like to direct your donation to a certain fund or ministry at University Lutheran click on **Special Purpose For Your Gift**. Here you can enter where you would like your donation to go. For example, if you would like to send a gift to the music ministry please type "Music ministry" in the box that appears.

Purpose	Donation amount	Make This Recurring (Monthly)	Total
University Lutheran Church of the Incarnation	\$10.00	<input type="checkbox"/>	\$10.00
+ Special Purpose For Your Gift			
Total:			\$10.00 USD

6. After you have reviewed your donation and designated a purpose (optional) click the **Donate \$xx.xx USD Now** button at the bottom of the page. You will then receive a confirmation page and email once your transaction is complete.

Donate \$10.00 USD Now

Thank you for donating to University Lutheran Church! We welcome all gifts that support the ministry and mission of our community—on campus, in the city, and beyond.